#### Date: XI-MMXX Volume: IXXXX Issue:The FALL! (#3 of Plague series) Circulation: CL

#### Editor in Chef: John Doodle Young

**Contributors:** in foolish order, which is none at all. HRM Cal Huggable X2 Smith HRM Daniel Rover Singer HRM Paula Genuflecta Chambers HRH David Ignoramus Springhorn HRH William Q Barrett HRH James Frivolous Kelly HRH-ish Michael April Kember HCL Phillip Monteleone de Medici HCL Scott Forst ...Aw heck, everything is labeled. If you see your name, Thanks!



## The Fools Guild Celebration of the FALL!


Nothing lasts forever, although things do take some an inordinate amount of time just Or, getting done going away! for that matter. The mythical, decades-promised collection of submitted recipes is sort of one of those things. A little taste of the actual FOOLS COOK BOOK is included in this issue. Think watched pot....Nope, not yet. This is still the Vacuum Year and best intentions seem to take a bit more prodding to reach fruition. The actual COOK BOOK will mail out and and will contain ALL the recipes in this issue and dozens more! The Best is yet to come!



#### From Ignoramus 13th Bishop of Bedlam.

My Dear Foolish Flock, CARPE DIEM!!!! THIS MOMENT "NOW!" is the foolish alpha and omega. Follow it from your monkey mind deep into your heart to the bottom of your breath to the temple of joy, the seat of all insanity. Contact the Jester God that dwells there and beg that clown for the deep laughter of pure motley mirth that is his/her/its gift. Bring it back with you and share it with your foolish family. And we joining with you shall HOWL our mutual joy to the WORLD!!! Remember NOTHING IS SACRED!!

YOURS IN FOLLY The Bishop of Bedlam.

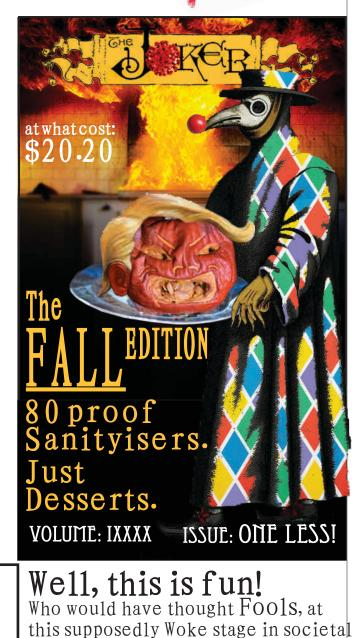


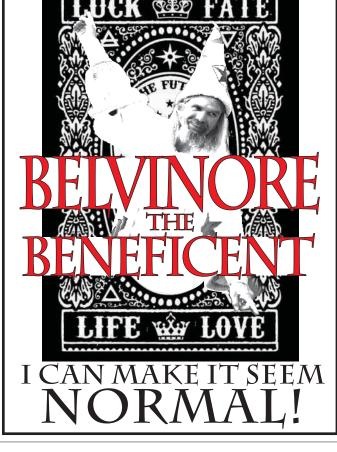
#### **Being Here Now**

No longer do weekends or weekdays hold sway For nothing much changes here day after day; Our kitchen is busy, likewise our beds, We're getting good rest and we all are well fed; We're employing our space in new Novel ways And limiting extra-domestic forays. Confined days on end with comrades I cherish Presents an unique opportunity rare-ish, So I trust that I'm wisely applying my time, Translating my mundane minutiae to rhyme.

I hope you're safe too, wherever you're dwelling Who knows for how long, there's really no telling. So I hope you're contented within your own mind And with introspection, inspiration might find To learn to live simply from morning to eve Until we're enabled to meet and to leave. May your situation, whatever that be Be equal in pleasure to what's up with me. By being here now, in spite of the cause We're doing our best to make use of this pause

JPK - 5/12/2020





our traditional role of speaking to power? Eh, maybe we can wait till their eyes are open (In the meantime kick them in the ribs for snoring) and contribute in a more meaningful (and safe) way to advancing human awareness! Support Enlightenment! Share some of that "WINNING!" DONATE! Help cover publication costs not required, but much appreciated! \$20 suggested, all amounts accepted! Jokers are published sporadically, so no promises about when or how many you receive. Hey, Peace, Love and Mac-n-Cheese!

evolution, would need to re-assume

#### **DONATE VIA PAYPAL**:

http://www.foolsguild.org/Donate.htm SELECT 'Send money to friends or family' or at FoolsFund@foolsguild.org. Include your mailing address in your message.



WEATHER Days: Cooler and golden brown. Visibility 30 feet. Ash drifts and spectacular sun sets likly. Nights: fireworks on game nights, with glowing hills.

November 20, 2020

Issue IV

SPECIAL PLAGUE EDITION

JOLISH TIMES

by Cal Smith King Huggable x2 Recipe For Love Whenever I visited my Grandma Maggie, I felt a thrill of excitement every time her Recipe Box came down off the shelf. It was stuffed with dog-eared, food-stained, soft-with-age, handwritten recipe cards, each  $|\frac{1}{2}$  cups sugar (superfine is best) one a treasure. Maggie was such 4 a skilled baker that people hired her to bake and decorate cakes for special occasions. She was famous for her chocolate cake with coffee icing, her banana bread, her apple fritters. watched her bake many wedding cakes and I always got to lick the spatula or the beaters. I was crazy for unbaked batter! I still am, even though Rover says it's not good for me. [**′**m Nowadays 0 N

specialized diet to reduce the inflammation that comes with Rheumatoid Arthritis. I avoid legumes, gluten, sugar, dairy, nightshades, crucifers, and a bunch of other stuff. WHAT'S LEFT you ask? Most meats, nuts, veg, and some fruit. It's healthy but I miss cookies and cheesy sauces and sweet treats. So 1 totally fantasize about the days when I'd be in Grandma Maggie's kitchen, eating raw batter and apple fritters.

It tasted like LOVE. So whatever your favorite recipes are, I hope they fill you with the same love and nostalgia I enjoy when I think about Maggie's box of recipes. Love and raw batter!

From: Mike Boning Sent: Monday, September 02, 2002 Subject: Strawberries & Stuff Ingredients: Fresh Strawberries (or other fresh fruit) 7 1/2 oz. Jar Marshmallow Creme 8 oz. Brick Cream Cheese

circulation 150 From: Rachel Neff From: Rover Sent: Wednesday, December 31, Sent: Saturday, February 01, 2003 Subject: Brownies 1998 Subject: Peanut Butter Cup Pan: 13x9x2", greased Cookies Oven: 350 degrees, preheated Use a "mini" muffin tin and small-size peanut butter cups. Ingredients Trader Joe's come 3 dozen to 4 squares unsweetened chocolate a box. Take the wrappers off 2/3 cup butter (I use salted, and) in advance because inserting 1/2 tsp. salt) the cup into the cookie must be done quickly once you've eggs taken the cookies out of the 1/2 cups flour tsp. baking powder (NOT soda) oven. Recipe makes 4 - 5 dozen 1/2-1 tsp. salt Preheat oven to 350 F Method: Mix at Medium Speed: Sift together flour, baking Welcome to the Shovel It Inn 1 cup margarine powder, and salt. Set aside. 1 cup peanut butter Melt butter and chocolate over a cup sugar VERY VERY low flame--or use a cup brown sugar flametamer device--until melted. 2 eggs Stir together. Remove from heat, 1 tsp vanilla and stir in 2 cups sugar Add at Low Speed: thoroughly, still using the same 2-1/2 cups flour (unsifted) pan. Alternating with flour 1 tsp baking powder mixture, add eggs, two at a time tsp baking soda (2 eggs/stir, flour mix/stir, 2 1 tsp salt eggs/stir, flour mix/stir). Press into ungreased mini Pour resulting batter into a muffin tin, half full. Bake at greased 13x9x2" pan. Bake at 350F 10-12 minutes or until starting to brown. Remove from 350 degrees for about 25-30oven and push peanut butter minutes. cup all the way down into the center of each immediately. Remove from oven. Let cool for Let cool completely (the ten minutes, then cut. Eat. chocolate melts and needs time to harden) – half an hour in From: Jim Kelly Sent: Thursday, August 22, 2002 the fridge usually does it. Subject: meringues Now that you know the basics, what fun candy will YOU put in 1. Turn on oven to 400 degrees the middle?? 2. Mix 3 cups corn flakes with one 12 oz. package of chocolate chips 3. Beat until stiff (!) 3 egg whites, From: Obediah Thomas Sent: 2002 Thursday, November 28,

Clean lots of strawberries. No need for sugar or glaze, just wash 'em clean.

Mix, combine, blend, or whatever verb your little heart desires (food process?)

the Marshmallow Creme and Cream Cheese together. This is the stuff. Now dip you

berries into the stuff and enjoy. A little stuff can go a long ways, but rarely

does. Stuff is also great with other berries, apples, and many other wonderful fruity delights. Use your imagination.

A great movie to watch with this is the 1985 horror Classic The Stuff.

stir until coated. 6. Place on a GREASED cookie sheet by teaspoon (close together because they won't spread) 7. Put in oven and turn oven off. Leave for at least two hours.

1 tsp vanilla, 1 tsp vinegar, 1/2 tsp

baking powder and 1/4 tsp salt. 4. Add 1 cup sugar gradually and

5. Mix into corn flakes and

beat until stiff

babe.

Eating my way back to you,

Kind of sweet, so make that's it! 'em small.



serving, king size for a romantic desert for 2).

Unwrap one Snickers Bar (regular size for individual

Subject: Roasted Snickers

Place on microwave safe plate and follow through. Heat on low/defrost for one seconds minute and 13 precisely...Take your time don't rush it. observe progress while watching videos on calculating the speed of light by melting chocolate. If the insides start coming to the outside...time to stop.

The chocolate will be melted slightly and the peanuts will taste roasted. and the caramel will be soft and chewy. The heat brings the flavor out screaming.

Enjoy with a fork.

# Amalgamations for the averted Apocalypse



Libations for the Durations by Phillip The Fool They say every cloud has a silver

lining. This Zombie Apocalypse is Before the no exception. plague, who knew we could get three weeks to a \$2 gallon of gas, that Beyonce hid lyrics only the NSA could decrypt or that The City of Angeles could be quiet enough to hear our hair grow (between demonstrations and Lakers games)? Getting this stircrazy while social distancing requires contemplation, meditations (written with nothing sharper than a crayon, please). Since we are being driven crazy with fear, how about we drive in style? To Wit- let's drink and drive!

road on the way out to the First, make your own ginger ale, Sent: Tuesday, February 18, 2003 Agoura site. replete with quinine (cuz, His) Subject: Palette Steak Majesty of Orange opened his Inject it full of gin (1 bottle) royal mouth and the hydroxyand let sit in the sun for chlorquine flew off several hours turning the Camp. GO, go to your local occasionally, careful you do not shelves). leave it out too long or it will Indian market to find affordable explode (Yes, I have seen it!) ginger & lemons (do NOT offer up a kidney!). Grate 1 cup Ginger for Chill on ice with beer kegs, every 2 cups water. Simmer 30 serve at baseball game, after Easter "beer hunt", hot tubbing minutes. Cool it, add honey until When flames are in giant iron pig or even late it tastes like Victor/Victoria. at night after a good Jungleland grating. Reheat for a solid twenty. Cool. barbeque. Mix half cup Zombie Brew to a tall glass, add two table spoons of fresh squeezed lemon. If you drink, don't drive. Add Schweppes, ice. Reminisce until Don't even putt. gin arrive. Cheers tequila/ Dean Martin Whiskey, Rum and Pot. (cough!)

From: Suzanne Ludington Sent: Monday, February 24, 2003 Subject: WATERMELON SHOOTERS

In a pitcher filled with ice, pour in: One part Amaretto, One part Southern Comfort and Two-plus parts LITE Cranberry juice... stir and serve!

Tastes like watermelon!



From:Capt. Sawyer Sent: Tuesday, February 18, 2003 Subject:Bahama Momma

Out here, it's hard to find a good one, and visa versa.

about 15% rum about 15% pineapple rum about 15% coconut rum about 35–40% passion fruit the rest grenadine and 7-up

From: Catt Avery Sent: Monday, February 24, 2003 Subject: Jungleland gin bomb Learned from Sally Schneider.

From props department procure a huge hilarious hypodermic needle.

Get a \*REAL\* watermelon, tap it for a good high pitched sounding ripe one. I like a watermelon right about a high A note. WE used to buy them from a guy by the side of the

## EDITORS CHOICE


Perfect 2020 Cock Doodle

The color of a 600 air index day. Smokey, forest fire taste, with bitter sweet notes of an old face mask. Served with a lump of something dark, like a politician's soul, lurking at the bottom.

Best taken in very small sips. Neat. Consider a double on some days.

2 measures Rye. 1/2 measure Sweet Vermouth. 1/4 measure Dry Vermouth. Dash of Bitters. 1 pitted Medjool date. Stir.

Recipes for a Disaster! Well, we have addressed the important stuff, desserts & drinks. Now for the more mundane, Nonrecreational calories! The following recipes are a little taste of the Fool's Cookbook.



From: Gerald Moore A perennial favorite in Crew Place a 4' diameter concrete drainage pipe section on a non-flammable surface (sandy soil works well). Throw a standard wooden palette into the center of the ring, cover with grating. Set fire to the palette. abundant scatter chunks of dead cow on Turn chunks often until cooked through to specifications. (also works well with lamb, chicken or pork). Spear chunks with Bowie Knife and pass around to the dinner guests. Goes well with Tequila,

### by Ex-Rex Delecta, aka Paula Chambers Playing with Dals

Gary and I have always homecooked 90% of our meals, but since lockdown began in mid-March, it's been 100%. We love culinary travel, but with travel being impossible right now, the kitchen is pretty much all we've got. I've long been interested in Indian food so shortly after lockdown started, I decided, "Indian food, I'm going to learn you."

I looked in our pantry, and voila, there were Indian spices I'd bought several years ago at India Sweets and Spices in Atwater Village – old, but mostly unopened. I surveyed my cookbook shelf, and voila, found several Indian cookbooks.

All I needed, apparently, was lentils. Loads and loads of lentils. Many different KINDS of lentils. OMG, they eat so many lentils in India I can hardly believe it. They call them dal, which essentially means dried split legumes – mostly different colored lentils, but also pigeon peas, mung beans, and more. To Americans, all of these are basically one food. To Indians, there's chana dal, toor dal, masoor dal, urad dal, tuvar dal, moong dal, and on and on.

orgasbored But they all taste about the same, right? I mean, aren't they all lentils? Curious, I ordered several varieties online and have been making  $\bar{\sigma}$ one or two dals a week since April. The verdict is in. They are not all the same. The flavors vary, and even more so the textures. And the spicing is absolutely all over the place. Take eight kinds of lentils, multiply that by ten spicing combinations ' and that's 80 different dals to play with!

That's the thing. Part of being a good cook, I've realized, is simply enjoying the physical handling of food. I love handling food. I love to feel ingredients with my hands as I wash, trim, store, retrieve, and use them. I love the size, weight and personalities of my knives. I love the venerable old pots and pans that I use again and again. I love the eternal, absolute certainty that a good meal always makes you feel better, even when the world is going to hell around you and may never be the same.

At the very least, I am certainly getting my fiber these days as I play with dals.

From: "Marguerite Lorenz" Sent: Friday, September 27, 2002 Subject: Recipe for Fools from the Countess of Edible Delights, Herself Chameleon Chicken a la Contessa This recipe has no guilt, very little fat, lots of flavor (like a

good Contessa should), lots of protein and is made from frozen and dried ingredients (mostly). If you are creative, and anyone using this cookbook must be, this dish will never be exactly the same twice.

Oh yeah, and it can be done in 20 minutes!(PS, I do most of my shopping at Trader Joe's)

Frozen Boneless, Skinless Chicken Thigh Meat (6-10 pieces)

pieces) 1/2 cup Favorite red or white wine (beer works, too) A handful Dried Mushrooms, crumbled up (I prefer Shitake) Dried Garlic Chips or Granulated (as much as you like) Dried Onions (same) Dried Lavender, Rosemary and Tarragon (until it smells like enough)1/2 cup plain low or non fat yogurt Strong Plastic Bag Store bought Bag of triple washed spinach, chard or other greens 1 tablespoon of good Olive Oil

Add all the above ingredients (except the greens and olive oil) to the plastic bag, shake well and leave on the counter for a while to thaw (1/2 hour)or less depending on how much time you have and it is always ok to marinate longer, but in the refrigerator). Start the olive oil in a wok size pan on a medium flame. Add chicken and squeeze out all the liquid from the plastic bag. Throw the bag away. When the chicken is no longer pink (or 130 degrees with a meat thermometer) add all the greens and cover for five minutes or until greens are wilted and tender.

Subject: Fartes of Portingale Take a peece of a leg of mutton. Mince it smal and season it with cloves, mace, pepper, and salt, and Dates minced with currants: then roll it into round rolles, and so into little balles, and so boyle them in a little beef broth and so serve them foorth. -ood for thoughtlessness lb ground lamb (4) tsp ground mace 2 Tbsp currants (4) tsp salt dates, minced 6 (4) tsp ground pepper 2 cups beef broth (4) tsp ground cloves Combine lamb, currants, dates and spices, mixing well. Take meat mixture and form into (4) inch size balls. Place balls of meat into boiling beef broth, for about 10 to 15 minutes,

From: Scott Forst (nothing is

silent)

Sent: 10/18/2020

From: Heidi Barthelemy Sent: Thursday, March 22, 2007

is fully cooked, then serve.

stirring as needed until meat

Subject: Gracie Allen's Classic Recipe for Roast Beef

1 large Roast of beef 1 small Roast of beef Take the two roasts and put them in the oven. When the little one burns, the big one is done.

From: The Cal Smith Sent: Sunday, May 17, 2020 Subject: LOBSTER!

My favorite memory is what Maggie called Birthday Lobster. We couldn't afford lobster, so Maggie would boil whitefish in vinegar twice, then once more in water to get rid of the vinegar. Then she'd smother it in butter and salt and call it lobster. I didn't know the difference. It was delicious!

**Pride and Pestilence** 

The technique is pretty much the same across all of them. In one pot you cook your lentils until soft. In another you make a masala, a mixture of spices and aromatics fried in oil to awaken the flavors. Then you put them together. It takes about an hour from start to finish, but the results are stupendous, and if you like handling food, the time goes by quickly.

cont.

Take off the heat, toss and serve. Try curry (or any herbs you like) instead of the lavender and rosemary. Fantastic! The average American defecates more than FOUR TONS of fecal material in his lifetime! A city of one million could quickly fill an area the size of Lake Eerie.

This remarkable Feat was accomplished by Cleveland, Ohio in 1966! From: John Young Sent: Friday, November 13,2020 Subject: Purple Bird of Joy

Don't make this. If you do, don't share it. It will be the only thing people want from you. You were warned.

#### Bits:

5 gal. plastic bucket with lid 2 small trash bags to fit the bucket large aluminum roster pan W/handles

seven course

#### Stuff:

12-20 lb. bird 1 head o' garlic 2 pints Newcastle ale bottle red wine 10 oz. teriyaki sauce 8–10 stems of rosemary 2-3 oranges 2 tbl sp molasses

Preparation: Line the plastic bucket with the plastic bags. Pull the extra length back down along the outside of the bucket. Peel and crush the garlic, throw it all in the bucket. Pour 1 bottle of the ale and all King Henry slept in a different the wine into the bucket, add the teriyaki, molasses. Chop the oranges in half and squeeze the juice into the bucket. Set the oranges aside.

Mix it up. The rosemary makes a nice whisk.

Pull the big lumps of fat out of the bird's ass, along with the neck, guts. Rub the bird with salt. Shove the oranges in the turkey and put the bird, along with the neck and guts in the bucket.

Stick the rosemary down along side and under the bird to allow the liquid to get around.

#### Tricky part!

Close the bag and pull the mouth up above the rim of the bucket. Fill the bucket around the bag with cold water to above the top of the bird. This will push all the marinade up around the bird. The rosemary creates a gap for the marinade. Carefully allow the air in the bag to escape. If the marinade reaches the top of the bag, drink the remaining beer. If not, add beer till it does then seal the bag with the twist tie.

#### purple cont.

Remove the bird and place it directly into the pan, Put the garlic around and in the bird leave the oranges in the cavity. Add  $1 \frac{1}{2}$  of the marinade to the tray. Barbeque on medium heat. Baste every 20-30 minutes. When the bird is starting to brown, check the temperature by insert thermometer in the deepest part of breast. Cook to <u>165°F.</u> It will take about 3 3/4to 4 hours.

## Stay the TODAY IN HISTORY by C. Potts Don't Sweat The Plague

In 1528, King Henry VIII, had many reasons to be worried, far more than simply ruling an empire. For the entire summer, bed, not to appease a sexual appetite, but to prevent Sweating Sickness, a disease that reached massive proportions, killing 30% - 50% of those who caught it within 18 hours. It started simply enough, a sudden onset of worry/dread, headache, neck pains, fever, weakness, increased heart rate, and a full body sweat. The Printer of the King, Richard Grafton wrote, which was so sore, so painful, and sharp, that the like was never heard of to any man's remembrance before that time.

table pizza. In 1552, John Caius, now pompously known as Johannus round Caius published his treastise, The Sweating Sickness: A boke or counseill against the disease p commonly called the sweate or  $\frac{\pi}{5}$ sweatyng sicknesse that bites explained the symptoms, the preventions, and cures. He and recommended avoiding evil mists and rotten fruit; to avoid the illness, exercise more frequently and if contracted, drink herbal concoctions, sweat ō as much as possible and not to go outdoors. Most of his patients died regardless.

# CLASSIFIED ADS


•edtiors watned\$

-In Memory of Dave. We Will Miss You. Now Hiring.\$

Now Hiring. Please no dinosaurs with clever human costumes ' Fool me once shame on you\$

-Situations Wanted: Will tattoo pet dog at your home\$

-Saving up for a dream that has not come true yet. Wanting to swim like a mermaid. Babysitting small animals (non-evil). Or walking dogs. Experience: I have 2 dogs, 2 rats, 2 fish, 2 geckos, 1 hamster and 1 cat. Please call " I need to stay in walking distance of Garden St. Thank you! Please call! Broken heart. Still waiting for enough money for the mermaid tail.\$



Put the bucket in a cool place for 24 hours. Add ice to the water if needed.

Cooking: Drain the water from around the bag. Fold the bag back down the sides of the bucket. Lay the rosemary in the cooking pan as a bed under the bird.

Fortunately, the last reported case was in 1551 but it was so prevalent, that even 50 years later, William Shakespeare killed off one of his most beloved characters, Falstaff, with this scourge.

slogging about in the mud and weeds on his Washington estate. The PROFUNDITY was obvious! Therefore Let it be known! King Jolly the First has the additional official Foolish title of: President We now have OUR Fool, Our MAN IN WASHINGTON! They are all Pirates anyway.